

PROGRESSIVE

ATTENDEE DEMOGRAPHICS



SHOW OVERVIEW

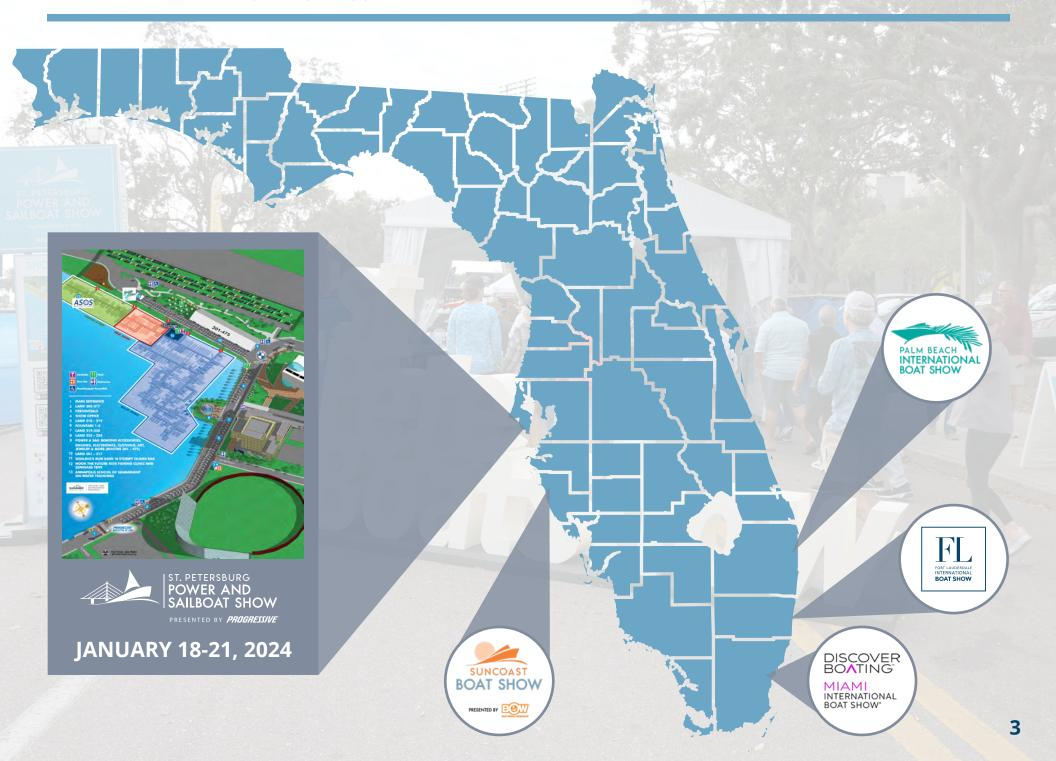
The **St. Petersburg Power & Sailboat Show, Presented by Progressive**, is the largest boat show on the Gulf Coast.

The show features an impressive selection of powerboats and sailboats both in water and on land, including a **40,000-square-foot** clearspan tent housing all types of marine gear.

Rounding out the experience, this show boasts our largest array of educational seminars. Topics include boat maintenance, the boating lifestyle, and kids fishing clinics.



PORTFOLIO OVERVIEW





PROGRESSIVE

JANUARY 18-21 2024



PRESENTED BY
PROGRESSIVE

JANUARY 23-26 2025



PRESENTED BY
PROGRESSIVE

JANUARY 22-25 2026

ATTENDEE DEMOGRAPHICS

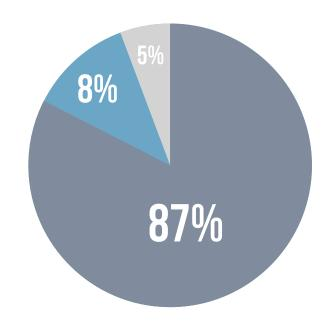
AGE

1% 18 - 24

- **5%** 25 34
- **7%** 35 44
 - **19%** 45 54
 - **34%** 55 64
 - **26%** 65 74
 - **8%** 75 or older

MODE OF TRANSPORT

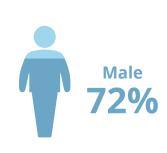
- Plane 8%
- Car 87%
- Other (Train, Bus, Boat) 5%



DISTANCE TRAVELED

GENDER







REASONS TO ATTEND

41% **EXPLORE**

WHAT'S NEW

INCOME RANGE

16%

39%

BUY A BOAT

15%

32%

GET IDEAS & FIND PRODUCTS FOR CURRENT BOAT

25%

31%

SEE EVERYTHING & HAVE FUN

PRODUCT INTEREST





Motor Yacht

Fishing Yacht





Center Console

Runabout





Catamaran

Trawler

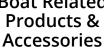




Inflatable

Boat Related Products &







4%

6%

- \$75,000 \$99,999
- \$100,000 \$149,999
- \$150,000 \$199,999

9%

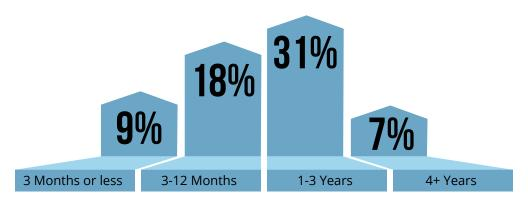
- \$200,000 \$499,999
- \$500,000 or more

ATTENDEE DEMOGRAPHICS

BOAT OWNERSHIP

15 %	Motor Yacht
4 %	Fishing Yacht
30%	Center Console
16%	Sailboat
13%	Runabout
4 %	Catamaran
3%	Trawler
6 %	Inflatable

BOAT PURCHASE TIMELINE



ANNUAL BOAT BUDGET

\$5000 or less	25 %
\$5000 - \$9,999	15%
\$10,000 - \$24,999	13%
\$25,000 - \$49,999	7 %
\$50,000 - \$99,999	9%
\$100,000 - \$249,999	8%
\$250,000 - \$499,999	4%
\$500,000 or more	3%